



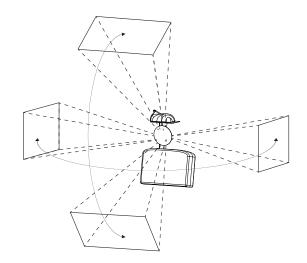
# Mirror Head MH08-506L Optoma ZH506 Series

Item Number: MH08-506L

The Mirror Head is a modern high-tech mirror that is digitally operated and is used as an add-on feature for projectors. It can be set to move either rapidly or slowly to project pictures, videos and texts onto any imaginable surface.

Through its high level of performance, the entire system guarantees highly accurate positioning. It is important to note that the Mirror Head is also extendable to almost every projector and a quality product made in Austria.

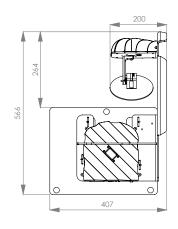
Static projection belongs to the past. The journey into a new visual experience begins here. Our technology paves the way to unprecedented possibilities in lighting, projection and interior design.

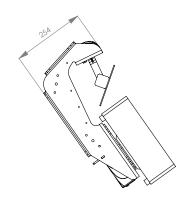


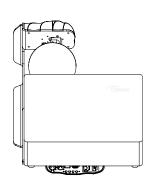


## Technical Specifications MH08 Optoma ZH506









#### MECHANICAL SPECIFICATIONS WITH OPTOMA ZH506

Fixture dimensions (L/W/H): 566 x 407 x 254 mm
Fixture total weight: 13 kg
Projector weight: 5,5 kg
Mirror Head unit only: 7,5 kg

#### **ELECTRICAL SPECIFICATIONS**

Input Power: 100-240V / 2-1A / 50-60Hz, Max. 10A (3-pol C14

male socket)

Output Power: AC loop trough for projector (3-pol C13 female

socket) Max. 8A - cable included



Caution! There are no user serviceable parts (fuse) inside this unit.

### PROJECTOR COMPATIBILITY

 ZH506 / ZU506
 5.000 ANSI Lumen

 ZH506e / ZH506te / ZU506te
 5.500 ANSI Lumen

 ZU606t-w
 6.000 ANSI Lumen

 ZH606e / ZU606te
 6.300 ANSI Lumen

Due to optical reasons we recommend a throw ratio over 1.6:1.

IMPORTANT NOTE: For information about the specifications, operations and use of the projector please read the instruction manual of the projector. <a href="https://www.optomaeurope.com/product-details/ZH506">https://www.optomaeurope.com/product-details/ZH506</a>



To protect the environment, please try to recycle the packing material as much as possible.



#### OPERATION SPECIFICATIONS / FEATURES

- DMX-512 control over 14 DMX channels.
- DMX IN / OUT port (5-pin male and female XLR connectors).
- Art-Net<sup>™</sup> connection (RJ45) (Art-Net<sup>™</sup> Designed by and Copyright Artistic Licence Holdings Ltd.).
- Mirror Tilt modes: 90° & 162°
- Mirror Panmode: 180°
- High resolution micro step motors with maintenance free direct drive.
- Self calibrating mirror position for high accuracy.
- Absolut reposition accuracy <0,03°</li>
- Movement accuracy: Pan and Tilt from the same direction to the programmed point within approximately 0,01°.
- RS232 remote control connection for projector (D-sub 9 male).
- Flashable firmware (Mini USB).
- High resolution LED-Display for easy configuration.
- LED-Display backlight auto turn off for energy saving.
- LED-Display Flip / Flop mode for easy reading in difficult positions.
- Coated mirror for optimum reflection ~98% refraction factor.
- Optimized mirror geometry for the specific projector.
- Ambient Light LED with high power 3 Colour LEDs (18Watt total).
- High durability black powder-coating surface finishing.
- Mounting plate optimized for specific projector mounting.
- Easy to adjust mounting system.
- Heavy-use truss or wall mounting supports.
- Passive cooled system (excluding projector).
- Environmental tolerances: Ambient operating temperature range: 5°–35°C, Humidity: 20%-80% (non-condensing).
- Package includes: RS232 cable, AC-loop through cable, Quick installation guide.